REV LETTER: E PAGE NO: 1 OF 1 PART NUMBER:

Polymer PTC Devices

Surface mount fuses

Shanghai Wayon Thermo/Electro Materials Co., Ltd.

4th Floor, No.201, New Jinqiao Road, Shanghai 201206, China Tel: 86-21-50320161 58995165 Fax: 86-21-50320266

Http://www.way-on.com



LP-ISM035

Features

- Very small size of 0805
- Fast tripping resettable circuit protection
- Surface mount packaging for automated assembly
- Agency recognition: UL, CSA, TUV П

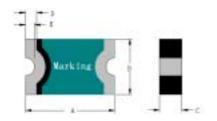




Product Dimensions (mm)

Part number -	Α	В	С	D	E
	Max	Max	Max	Max	Min.
LP-ISM035	2.20	1.50	0.75	0.10	0.20

E-mail: market@way-on.com



Electrical Characteristics

Part	I _H	Ι _Τ	V_{max}	I _{max}	T_{trip})	Pd _{typ}	R_{min}	R _{1max}
number	(A)	(A)	(V)	(A)	Current(A)	Time(S)	(W)	()	()
LP-ISM035	0.35	0.75	6.00	40.0	8.00	0.10	0.5	0.25	1.20

I_H=Hold current: maximum current at which the device will not trip at 25

I_T=Trip current: minimum current at which the device will always trip at 25

V_{max}=Maximum voltage device can withstand without damage at rated current.

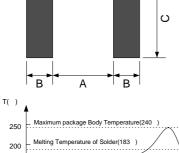
I_{max}=Maximum fault current device can withstand without damage at rated voltage.

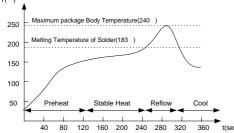
T_{trip}=Maximum time to trip(s) at assigned current.

prior to tripping. R_{min}=Minimum device resistance at 25

R_{1max}=Maximum device resistance measured in the nontripped state 1 hour post reflow.

Solder Reflow Recommendations





Solder Pad Layouts

Part number -	Α	В	С
Part Hulliber	(mm)	(mm)	(mm)
LP-ISM035	1.80	1.00	1.80

- * Recommended reflow methods: IR, Vapor phase oven, hot air oven, wave solder.
- * Devices can be cleaned using standard industry methods and solvents.

Notes:

If reflow temperatures exceed the recommended profile, devices may not meet the performance requirements.